

XE17U MINIEXCAVATOR

xcmgsydney.com.au

XE17U

XE17U

PERFORMANCE, RELIABILITY & VALUE

GLOBAL DOMINANCE

XCMG is the World's 3rd largest construction machinery manufacturer, with branches, dealers and service agents throughout Australia.

ZERO TAILSWING

Operate with maximum performance, safety and efficiency in tight spaces thanks to the XE17U's true zero tailswing design.

KUBOTA ENGINE

Renowned Kubota Euro Stage V emission certified engine delivering maximum power and torque plus exceptional reliability and longevity whilst offering low noise and vibration levels.

INTELLIGENT DESIGN

With the touch of a button the track gauge can be adjusted from 990mm for the tight spaces, out to 1240mm for optimal digging performance.

EXCEPTIONAL HYDRAULICS

Class-leading 64.4 LPM hydraulic system delivers exceptional flow rates to attachments, with 34 LPM oil flow on Auxiliary 1.

BOOM CYLINDER

Unlike many other makes and models in its size class, the boom cylinder is located above the boom for added safety and less chance of damage during dayto-day operation.





MINI EXCAVATOR

OPEN CANOPY

ROPS, TOPS and OPG certified canopy is durable and robust to handle severe impact, ensuring your safety and peace of mind while operating.

VISIBILITY PLUS

In addition to the 360 degree visibility offered by the XE17U's clever open canopy design, also included as standard are front work lights for low light operation.

RELIABILITY & TRUST

XCMG's key focus is the complete satisfaction and success of every machine owner - making your business as profitable as possible.

EXTRA SAFETY FEATURES

XCMG has designed the XE17U with safety at the forefront, including an emergency stop, travel alarm, rotating beacon, and rear view mirrors as standard.

BUCKET KIT

Included with every XE17U is a premium 3 piece bucket kit for maximum versatility: 300mm, 450mm and 900mm buckets and a half hitch.

UNMATCHED SUPPORT

Product experts at your local dealer provide exceptional support throughout your machine's lifetime: operation, maintenance and service from the delivery date through to its very last day on the job.








Comfortable and ergonomic operator station with canopy






Easy service access to all componentry





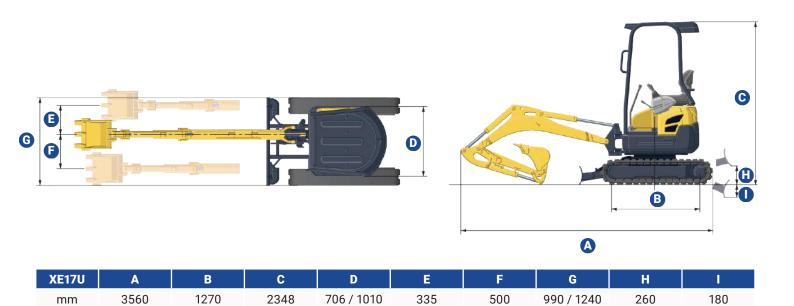
MINI EXCAVATOR



LIFTING CAPACITIES

| Lift Point Height | Over Front | | | | Over Side | | | | Max |
|----------------------|----------------------------------|--------|--------|-------|----------------------------------|--------|--------|-------|----------------|
| | Lift at Max Radius (kg) | 1m | 2m | 3m | Lift at Max Radius (kg) | 1m | 2m | 3m | Radius (mm) |
| 2m | 313.2 | | *296.2 | | 256.8 | | *296.2 | | 2946 |
| 1m | 258.3 | | 536.2 | 296.7 | 211.2 | | 427.8 | 242.3 | 3301 |
| 0m | 256.8 | | 500.6 | 285.8 | 208.9 | | 394.7 | 231.7 | 3249 |
| -1m | 316.9 | *970.1 | 497.3 | | 255.6 | *970.1 | 391.6 | | 2760 |

XE17U SPECIFICATIONS



| | KEY PERFORMANC | CE SPECIFICATIONS | | | | |
|---------------------|------------------------------|---|--|--|--|--|
| | Operating Weight: | 1795 kg | | | | |
| | Engine Model: | Kubota D902 Euro Stage V | | | | |
| | Maximum Power: | 15.8 hp / 11.8 kW @ 2300 rpm | | | | |
| | Maximum Torque: | 51.3 nM / 100 rpm | | | | |
| | Maximum Travel Speed: | 3.1 km/h | | | | |
| | Tailswing: | Zero | | | | |
| Key Specs | Boom Type: | Swing Boom | | | | |
| | Dipper / Boom Length: | 950mm / 1830mm | | | | |
| | Boom Cylinder: | Above Boom | | | | |
| | Bucket / Arm Digging Forces: | 16 / 10 kN | | | | |
| | Swing Speed: | 9 rpm | | | | |
| | Maximum Dig Reach / Depth: | 3900 mm / 2290 mm | | | | |
| | Maximum Dump Height: | 2415 mm | | | | |
| | Canopy / Cabin Type: | Open Canopy | | | | |
| Operator Station | Canopy / Cabin Safety: | ROPS / TOPS / OPG | | | | |
| | Seat: | Suspension | | | | |
| | Joystick Controls: | Yes, Included as Standard | | | | |
| | Pump Type: | Load-Sensing Axial Piston Pump w/ Variable Displacement | | | | |
| | Pump Make: | XCMG | | | | |
| | Slew Pump Make: | XCMG | | | | |
| Hydraulics | Wheel Motor Make: | XCMG | | | | |
| | Hydraulic Piping: | Single / Bidirectional | | | | |
| | Hydraulic System Flow: | 64.4 LPM | | | | |
| | Hydraulic Aux1 Flow: | 34 LPM | | | | |
| | Track Shoes: | 230mm Rubber | | | | |
| | Dozer Blade: | Yes, Included as Standard | | | | |
| | Canopy: | Yes, Included as Standard | | | | |
| Additional Features | Amber Rotating Beacon: | Yes, Included as Standard | | | | |
| Additional Features | Emergency Stop: | Yes, Included as Standard | | | | |
| | Rear View Mirrors: | Left + Right | | | | |
| | Lockable Battery Isolator: | Yes, Included as Standard | | | | |
| | Bucket/s Included: | 300mm + 450mm + 900mm | | | | |

Note: specifications listed above are correct at February 2022 and are subject to change any time.



ABOUT US

INDUSTRY EXPERTISE

XCMG is one of Australia's **fastest growing** construction, mining and agriculture equipment suppliers.

Offering premium quality excavators, wheel loaders, compaction rollers, graders, elevated work platforms and more, XCMG has the products <u>and</u> the support to keep you working on any job site.

MACHINERY SALES

XCMG know construction, mining and agri machinery. Count on our **dedicated and knowledgeable team** of product experts to take the time to understand and satisfy your machinery needs by recommending the **right solution for the job**.

AFTERMARKET SUPPORT

We're here to help keep you and your machine working. With an **exceptional over-the-counter fill rate** on spare parts, you're assured that when you buy an XCMG machine, you'll be looked after throughout your machine's entire lifetime, from start to finish.

Every service job is as important to us as it is to you, and with a dedicated team of machinery technicians, we have ample resources to look after any of your machine repairs or servicing requirements **quickly and efficiently**.

RENTALS & HIRE

If you need a high-performance machine with reliability you can **trust**, and the flexibility of hiring, we have you covered.

Our fleet is diverse, with machines to suit almost any job. Furthermore, because our rental fleet is maintained by factory-trained technicians, you can be confident that you'll not only be getting the best machines on the market, but that it's going to **work as hard as you do**, day-in day-out.

The World's 3rd largest manufacturer of construction and mining equipment.

Founded in 1943 - equipped with more than 8 decades of experience in the industry.

Manufacturing facilities located around the world: USA, Germany, China, Brazil and India.

Extensive supply chain and dealer network throughout Australia offering premium aftersales service and parts support.

Deep relationships with corporate giants Rio Tinto, BHP and MMG in Australia.

MINI / LARGE EXCAVATORS 1 to 100+ Tonne

> WHEEL LOADERS 5 to 100 Tonne

COMPACTION ROLLERS 1.5 to 30 Tonne Smooth & Padfoot

> **GRADERS** 7.5 to 70 Tonne

ACCESS EQUIPMENT Lift Heights from 5 to 21 Metres

> MINING TRUCKS 20 to 100 Tonne

FIND OUT MORE & LOCATE YOUR NEAREST DEALER: xcmgsydney.com.au

"XCMG: FOR YOUR SUCCESS"



YOUR LOCAL XCMG DEALER:

SYDNEY: 119-125 Hume Highway, Chullora, NSW, 2190

CANBERRA: Lot 5, 44 Railway Street , Oakes Estate. ACT 2620

WOLLONGONG: 10 Harris Street, Port Kembla, 2505

(02) 9099 9774

sales@xcmgsydney.com.au



xcmgsydney.com.au